## **MEDER electronic**

MK16 Series Reed Sensors for

**SMD Mounting** 

### DESCRIPTION

MK16 are magnetically operated Reed proximity switches for SMD mounting.

Lead design 1:

Flat, straight leads for PCB slot mounting.

Lead design 2:

Flat, bent SMD leads.

The sensors are supplied taped & reeled according to IEC 286/part 3 suitable for auto-placement. The special features of this series are the small dimensions of only  $15.6 \times 2.3 \times 2.3 \text{ mm}$  and the simple internal structure (low-cost version).



### **APPLICATIONS**

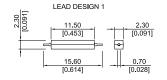
- Electronic PCB's where all components are surface mounted
- Telecommunication applications
  Hook switch in mobile and hard-wired phones
- Switching element in microphones

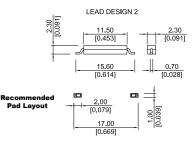
### **FEATURES**

- · Four operate sensitivities available
- Tape and Reel available
- · Excellent for low power operations
- · No external power required for sensor operation
- UL approved

### **DIMENSIONS**

#### All dimensions in mm [inch]





# ORDER INFORMATION

Series	Magnetic Sensitivity	Lead Design	
MK16 -	<b>X</b> -	x	
Options	B, C, D, E	1.2	

Part Number Example

MK16 - B - 1

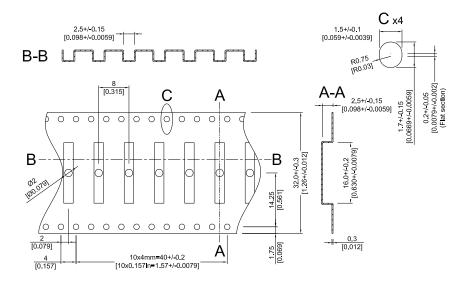
**B** is the magnetic sensitivity **1** is the lead design

Sensitivity class	Pull In AT Range		
В	10 - 15		
С	15 - 20		
D	20 - 25		
E	25 - 30		

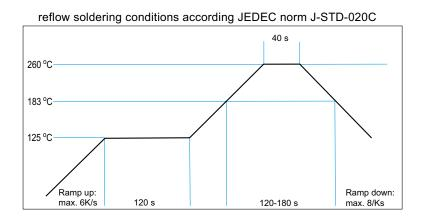
## **MK16 Series**

### Reed Sensors for SMD Mounting

**TAPE & REEL** 



### **SOLDERING INFORMATION**



www.meder.com

MK16 Series

Reed Sensors for SMD Mounting

### **CONTACT DATA**

All Data at 20° C	Contact Form $\rightarrow$	Form A			
Contact Ratings	Conditions	Min.	Тур.	Max.	Units
Switching Power	Any DC combination of V & A not to exceed their individual max.'s			10	w
Switching Voltage	DC or peak AC			200	V
Switching Current	DC or peak AC			0.5	А
Carry Current	DC or peak AC			0.5	А
Static Contact Resistance	w/ 0.5 V & 10 mA			150	mΩ
Dynamic Contact Resistance	Measured w/ 0.5 V & 50 mA , 1.5 ms after closure			200	mΩ
Insulation Resistance across Contacts	100 volts applied	10 <sup>12</sup>			Ω
Breakdown Voltage across Contact	Voltage applied for 60 sec. min.	230			VDC
Operate Time incl. Bounce	Measured w/ 100 % overdrive			0.6	ms
Release Time	Measured w/ no coil suppression			0.1	ms
Capacitance	at 10 kHz cross contact		0.2		pF
Contact Operation *					
Must Operate Condition	Steady state field	10		30	AT
Must Release Condition	Steady state field	4		18	AT
Environmental Data					
Shock Resistance	1/2 sinus wave duration 11 ms			30	g
Vibration Resistance	From 10 - 2000 Hz			20	g
Ambient Temperature	10°C/ minute max. allowable	-40		130	°C
Stock Temperature	10°C/ minute max. allowable	-50		130	°C
Soldering Temperature	5 sec. dwell			360	°C

Please note: The indicated electrical data are maximum values and can vary downwards when using a more sensitive switch.

\* These ranges refer to the uncut / unmodified Reed Switches described in our Reed Switch section. Consult factory if more detail is required.